

AccurioPro Connect

FLEXIBLE PRE-PRESS WORKFLOW AUTOMATION



AccurioPro Connect

THE COMPLETE SOLUTION

TO AUTOMATE THE PRE-PRESS PROCESS

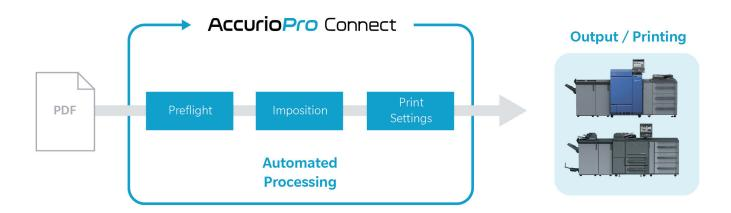
Connect for productivity with ease of use and grow your business

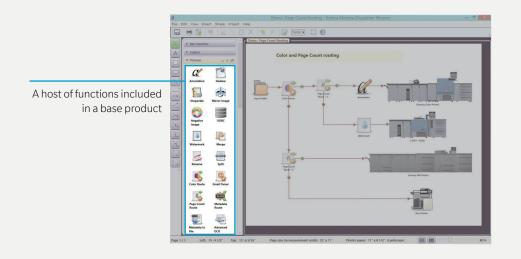
When looking at production print sites today, it is abundantly clear that many of the print processes are completed manually. Your team is forced to either spend too much time on a job or turn away business because your team is already overbooked for jobs to have out to clients.

AccurioPro Solutions have been developed to maximise productivity and automate labour intensive processes, supported by the global Konica Minolta network, whilst offering un-paralleled connectivity to many other solutions and print systems

AccurioPro Connect is a flexible and powerful workflow automation application that automates pre-press processing, boosting print productivity and increasing efficiencies without compromising quality. This solution has a comprehensive suite of modular tools that automates the labour intensive processes to streamline workflow and maximise productivity.

AccurioPro Connect saves time, eliminates the possibility of human errors that assist to reduce costs while leaving your team more time for new customers and expanding business opportunities.





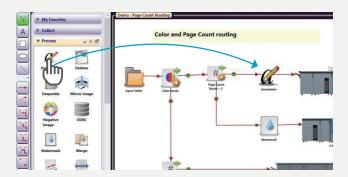
The basic AccurioPro Connect product includes a workflow builder, a preflight function, an imposition function, and a host of other nodes to support workflow automation.

ADVANCED WORKFLOW SOLUTION

SEAMLESS SIMPLE FUNCTIONALITY

Intuitive workflow building solution. Customise complex print jobs using rules based processes.

AccurioPro Connect hosts a full selection of process settings that cover a wide range of requirements that are quick and simple to use.




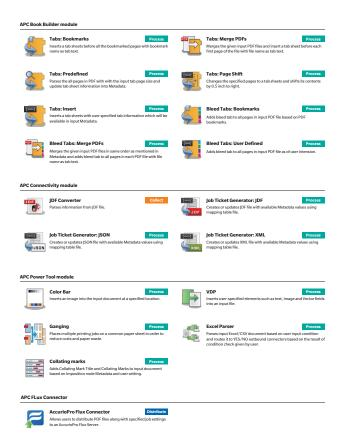
The operator can use icons to easily create a pre-press workflow. Conditional branching depending on the file content, additions or changes to details of processing, and setting of which printer to use are all easy to configure.

Effective installation method:

Select and add the required functions to meet particular needs

Workflow Function Nodes





Accuriopro Connect

System Specifications

Recommended Operating Environment

neconinented operating invitation	
Product Name	AccurioPro Connect
OS	Windows 10
	Windows 8.1 (RT is not supported)
	Windows 7 (Professional, Enterprie, Ultimate)
	Windows Server 2012 R2 / 2008 R2 (core is not supported)
CPU	Quad-core CPU 2GHz or more
Memory	8GB or more
Video Memory	512MB or more
Hard Disk Capacity	Available capacity of 4GB

Minimum Operating Environment

Windows 10
Windows 8.1 (RT is not supported)
Windows 7 (Professional, Enterprie, Ultimate)
Windows Server 2012 / 2008
Intel® Pentium® 2GHz or more
8GB
128MB
Available capacity of 4GB

The specification and functions above may not be supported or available depending on used OS or application, network protocol, network composition and system configuration.



QUICK FACTS

AccurioPro Connect

AccurioPro Connect transforms your workflow by automating manual pre-press tasks and connecting to other AccurioPro solutions.

- Collect, process and distribute files automatically with customised workflows
- Automate repetitive pre-press processes such as tab creation, image enhancement, PDF optimisation, imposition, ganging, adding watermarks etc.

Accurio Pro Flux

AccurioPro Flux is a powerful, make-ready solution for professional print management, job editing, cluster printing and product-based job processing. It allows you to manage incoming jobs by choosing from a wide range of intelligent print functions. AccurioPro Flux optimises your print output and processing while minimising costs, reducing waste and saving time.

Accurio Pro Label Impose

Specifically developed for Konica Minolta's new label printer, the AccurioLabel 190, AccurioPro Label Impose simplifies the label pre-press process, making the imposition of labels fast and efficient, calculating the optimal layout with the varying print area; facilitating the creation of die tools and more.





Requirements for safe use.

- · Please read and follow the instruction manual to ensure safe operation.
- Only operate using appropriate power supply and voltage.

 Connecting the earth wire to an inappropriate place may cause explosion or electric shock. Please connect accordingly (Taiwan and the Philippines only).

Product appearance, configuration and/or specificants are subject to change without notice.

The Konica Minolta logo and the symbol mark, are registered trademarks or trademarks of Konica Minolta Holdings, Inc. bizhub, PageScope, Simitri and the Emperon logo are registered trademarks or trademarks of KONICA MINOLTA BUSINESS TECHNOLOGIES, INC. Windows is registered trademark of Miscrosoft Corporation in the United States and other countries. Adobe and PostScript are registered trademarks or trademarks of Adobe Systems Incorporated. All other brand and product names are registered trademarks or trademarks of their respective owners.



Konica Minolta **Business Solutions Australia PTY LTD** Free Call 1800 789 389 konicaminolta.com.au